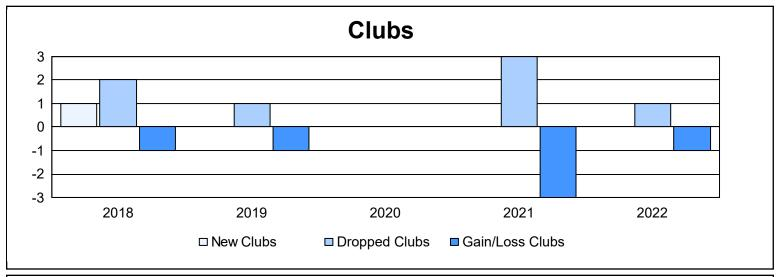
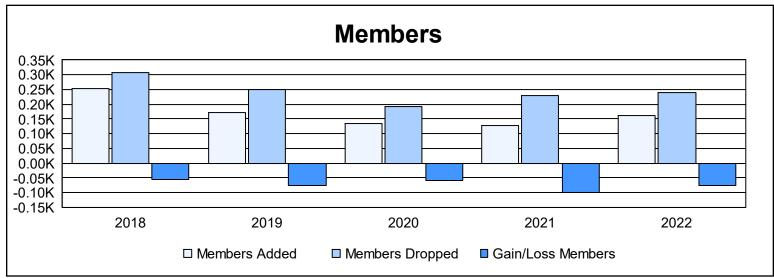
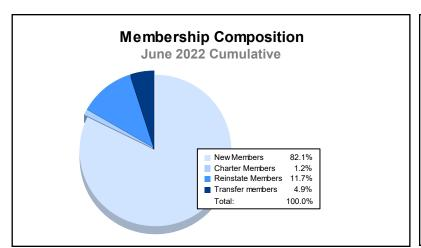
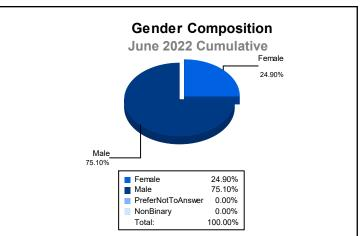
District C 2 As of June 2022 Cumulative

Year	New Clubs	Dropped Clubs	Gain/ Loss Clubs	New Members	Charter Members	Reinstate Members	Transfer Members	Total Member Added	Total Members Dropped	Gain/ Loss Members
2017-2018	1	2	-1	194	36	6	17	253	308	-55
2018-2019	0	1	-1	143	6	11	13	173	249	-76
2019-2020	0	0	0	117	1	8	8	134	192	-58
2020-2021	0	3	-3	99	1	6	21	127	228	-101
2021-2022	0	1	-1	133	2	19	8	162	238	-76
Average	0	1	-1	137	9	10	13	170	243	-73









MBR0065 Page 2 of 2 6/8/2023 7:59:19AM